





TeamMate makes life simple: with a range of truly innovative furniture solutions to suit any application. Aesthetically pleasing, modular and practical, TeamMate products are designed to stand the test of time.

Totem SBS

PART CODE: TOTEMSBS

The Totem SBS is a self-contained AV Credenza with built in screen mounting facility that significantly reduces the distance of the screen from the wall.

Features & Benefits

- >> Floor to wall mounted self contained solution
- >> Set back screen design with AV credenza style rack mounted below
- >> Screen offset from wall significantly reduced
- >> Supports screen sizes from 55" 90"
- >> 6U vertical rack mounting in bottom enclosure
- >> Ideal for seminar and meeting rooms
- >> Customisable interface panel
- >> Secure lockable front and side doors
- >> PC enclosure with adjustable straps (choice of left or right)
- >> Tower or compact PC compatible
- >> Efficient natural convection cooling system
- Storage shelf for internal AV equipment



Overview

The Totem SBS (set back screen) is the latest addition to the Totem product range combining sleek design with unparalleled functionality. The Totem SBS is a self-contained AV Credenza with built in screen mounting facility that significantly reduces the distance of the screen from the wall.

The set-back-screen design, enables it to sit as far against the wall as possible, whilst still offering up to 3U vertical rack space on each side. AV control panels and input plates can be cut out into various locations on the Totems interface. Tower PC's and/or other collaborative systems can be securely locked away or accessed through fascia plates on the rack sides if needed.

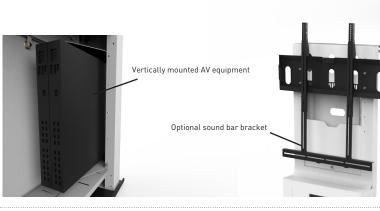




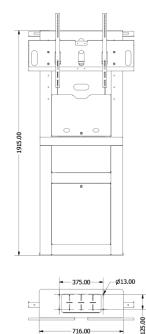
PART CODE: TOTEMSBS

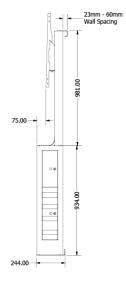
Totem SBS technical specifications

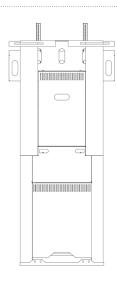
- >> VESA mounting pattern: 300x200 800x600mm
- >> Screen sizes from 55" 90" and up to 90kg
- >> Option to set screen at required centralised height
- >> 1 x adjustable ventilated rack shelves
- >> 3U 19" rack guides to vertically mount equipment on either side
- >> Floor to wall mounting brackets supplied
- >> x2 front facing lockable panels and x4 side access lockable panels
- >> Chassis finish painted white as standard











TeamMate HQ

7 Rockfort Industrial Estate Hithercroft Road Wallingford Oxfordshire OX10 9DA

T: +44 (0)1491 825739

W: www.teammateworld.com E: info@teammateworld.com



Date of issue July 2019 v1.1 These specifications are subject to change. E&OE.